# **SIEMENS**







# **Room thermostats**

RAB11...

For 2-pipe fan coils

- Room thermostat with manual switch for heating or cooling mode and fan function
- 2-position control
- Manual 3-speed fan switch
- Switching voltage AC 250 V
- Control output ON/OFF

#### Use

The RAB11... room thermostat is used in heating or cooling systems to maintain the selected room temperature.

#### Typical use:

- · Commercial buildings
- Residential buildings
- Light industrial buildings

#### In conjunction with

- zone valves
- thermal valves
- fans

# **Functions**

Heating

If the room temperature falls below the selected setpoint, the thermostat's heating contact will close.

Cooling

If the room temperature exceeds the selected setpoint, the thermostat's cooling contact will close.

# دقيق صنعت پيشرو

## Fan speed

There are 2 possibilities to control the fan speed:

- a) Manually by means of the thermostat's 3-speed fan switch for continuous operation (RAB11 and RAB11.1).
- b) Automatically by switching to the selected fan speed via the thermostat for controlled operation. In that case prior to commissioning the jumper position corresponding to the thermostat function must be selected. There are 2 choices of jumper positions available on the printed circuit boards of the RAB11 and RAB11.1.

Jumper SR1 & Selected fan speed as continuous operation

Jumper SR2 & Auto Fan is switched at the same time as the valve

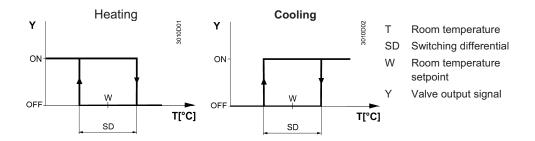
#### Ventilation

When the ventilation function & is selected (RAB11.1) with the slide switch on the unit front, the heating and cooling contacts are always open and the fan operates at the selected speed.

#### Changeover

Heating or cooling mode is selected with the switch located on the unit front (RAB11...).

## **Function diagrams**



### Type summary

2-pipe fan coil room thermostat for use with 3-speed fan, manual changeover

RAB11

2-pipe fan coil room thermostat for use with 3-speed fan, manual changeover and ventilation function

**RAB11.1** 

### **Equipment combinations**

Typ of unit	Product no. (ASN)	Data sheet
Motoric on / off actuator	SFA21	4863
Thermal actuator (for radiator valves)	STA21	4893
Thermal actuator (for small valves 2.5 mm)	STP21	4878

#### **Accessories**

Typ of unit	Product no. (ASN)
Adapter plate 120 x 120 mm for 4 x 4" conduit boxes	ARG70
Adapter plate 96 x 120 mm for 2 x 4" conduit boxes	ARG70.1
Adapter plate for surface wiring 112 x 130 mm	ARG70.2

# **Technical design**

Key features of the RAB11... fan coil room thermostat:

- 2-position control
- Gas-filled diaphragm

دقيق صنعت پيشرو

**Building Technologies** 

**HVAC Products** 

The required temperature setpoint is selected with the setting knob on the front of the thermostat.

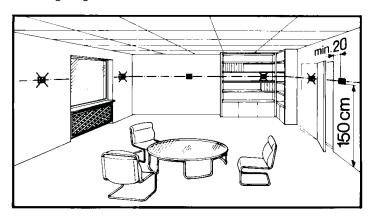
The setpoint setting range can be mechanically limited by means of a setpoint limiter under the unit cover.

#### Note

# Mounting, installation and commissioning

The thermostat should be located where the room temperature can be acquired as accurately as possible, without getting adversely affected by direct solar radiation or other heat or refrigeration sources.

Mounting height is about 1.5 m above the floor.



The thermostat can be fitted to most commercially available recessed conduit boxes or directly on the wall.



Caution: 250 V!

Only authorized personnel may open the unit to perform service The unit must be isolated from the mains supply before opening.

When installing the unit, fix the baseplate first, then hook on the thermostat body and make the electrical connections. Then, fit the cover and secure it (also refer to separate mounting instructions).

The thermostat must be mounted on a flat wall.

The local electrical regulations must be complied with.

If there are thermostatic radiator valves in the reference room, set them to their fully open position.

# Maintenance Mechanical design

The room thermostat is maintenance-free.

The diaphragm is filled with environmentally friendly gas.

The housing is made of plastic.

## **Ordering**

Typ (ASN)	Partnumber (SSN)	Description
RAB11	S55700-T225	Room thermostat RAB11
RAB11.1	S55700-T226	Room thermostat RAB11.1

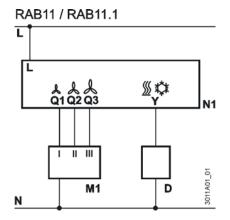
## **Technical data**

Power supply	Switching capacity control output: Y Voltage / frequency Current Switching capacity fan: Q1, Q2, Q3 Voltage / frequency Current RAB11 / RAB11.1	AC 250 V / 50 or 60 Hz 0.26(2) A AC 250 V / 50 or 60 Hz 0.26(2) A
	Screw terminals for	2 x 1.5 mm <sup>2</sup> (min. 0.5 mm <sup>2</sup> )
Operational data	Switching differential SD	≤1 K
	Setpoint setting range	830 °C
Environmental conditions	Operation Climatic conditions Temperature Humidity Pollution degree	to IEC 721-3-3 Class 3K5 0+50 °C <95 % r.h. normal, to EN 60730-1
	Transport / Storage Climatic conditions Temperature Humidity Mechanical conditions	to IEC 721-3-2 Class 2K3/1K3 -20+50 °C <95 % r.h. Class 2M2
Industry standards	Electromagnetic compatibility Emissions (Residential, business and commercial)	EN 55014
	€- Conformity EMC guidelines Low voltage directive	2004/108/EC 2006/95/EC
	<ul> <li>✔- Conformity         Australian EMC Framework         Radio Interference Emission Standard     </li> </ul>	CISPR 14-1: 2009
	Environmental compatibility The product environmental declaration	2002/95/EC (RoHS)
	Safety standard  Degree of protection of housing	II to EN 60730-1 IP30 to EN 60529
	Weight	0.14 kg
	Colour	white, NCS S 0502-G (RAL 9003)

# Disposal



Dispose of the device as electronic waste in compliance with European directive 2002/96/EEC (WEEE) and not as municipal waste. Observe all relevant national regulations and dispose of the unit correctly. Observe all local and applicable laws.



- L Switching voltage AC 250 V N Neutral conductor M1 3-speed fan
- 5-speed lall
- D Thermal valve or zone valve
  N1 Room thermostat RAB11/ RAB11.1
- Q1 Control output
- "Fan speed I", AC 250 V
- Q2 Control output
  - "Fan speed II", AC 250 V
- Q3 Control output
  - "Fan speed III", AC 250 V
- Y Control output
  - "Valve actuator heating/cooling",
  - AC 250 V

#### **Dimensions**

# Room thermostat Baseplate 97.6 98.0 99

#### Remark

# **Heating:**

Because of the unavoidable self heating effects of the electrical current, any loads of more than 3 Amperes connected to the unit can influence the control behavior and temperature accuracy in a negative way.

# Cooling:

Because of the unavoidable self heating effects of the electrical current, any loads of more than 1 Amperes connected to the unit can influence the control behavior and temperature accuracy in a negative way.