SIEMENS





Symaro™

Immersion Temperature Sensors

QAE21...

Passive sensors for acquiring the water temperature in pipes and tanks.

Use

The QAE21... immersion temperature sensors are for use in ventilation and air conditioning plants for:

- Controlling or limiting the flow temperature
- Limiting the return temperature
- Controlling the DHW temperature

Type summary

Тур	Outfit	Immersion length	Nominal pressure	Sensing element	Degree of protection
QAE2110.010	Including protection pocket with threaded nipple G ½ A	100 mm	PN 10	Pt 100	IP 54
QAE2110.015	Including protection pocket with threaded nipple G 1/2 A	150 mm	PN 10	Pt 100	IP 54
QAE2111.010	With clamp for protection pocket 1)	100 mm	PN 4)	Pt 100	IP 42 (IP 54) 3)
QAE2111.015	With clamp for protection pocket 1)	150 mm	PN 4)	Pt 100	IP 42 (IP 54) 3)
QAE2112.010	With clamp for protection pocket 1)	100 mm	PN 4)	Pt 1000	IP 42 (IP 54) 3)
QAE2112.015	With clamp for protection pocket 1)	150 mm	PN 4)	Pt 1000	IP 42 (IP 54) 3)
QAE2120.010	Including protection pocket with threaded nipple G ½ A	100 mm	PN 10	LG-Ni 1000	IP 42 (IP 54) 3)
QAE2120.015	Including protection pocket with threaded nipple G 1/2 A	150 mm	PN 10	LG-Ni 1000	IP 42 (IP 54) 3)
QAE2121.010	With clamp for protection pocket 1)	100 mm	PN 4)	LG-Ni 1000	IP 42 (IP 54) 3)
QAE2121.015	With clamp for protection pocket 1)	150 mm	PN 4)	LG-Ni 1000	IP 42 (IP 54) 3)
QAE2122.013	Including compression fitting with threaded nipple G ½ A	max. 130 mm ²⁾	PN 16	LG-Ni 1000	IP 42 (IP 54) 3)
QAE2130.010	With clamp for protection pocket 1)	100 mm	PN 4)	NTC 10k	IP 42 (IP 54) 3)
QAE2130.015	With clamp for protection pocket 1)	150 mm	PN 4)	NTC 10k	IP 42 (IP 54) 3)
QAE2140.010	Including protection pocket with threaded nipple G ½ A	100 mm	PN 10	T1	IP 42 (IP 54) 3)

- 1) Protection pocket required (not included as standard)
- 3) IP 54 with cable entry gland M16 (not included as standard)
- 2) Adjustable immersion length
- 4) Depending on the type of protection pocket used

When ordering, please give name and type reference, e.g. : Immersion temperature sensor **QAE2120.010** or protection pocket **ALT-SS100**

Equipment combinations

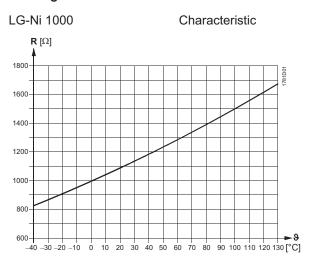
All systems or devices capable of acquiring and handling the sensor's passive output signal.

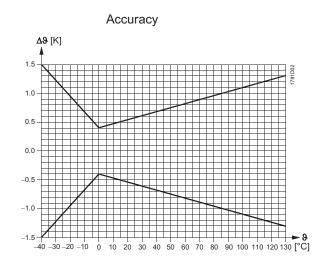
Function

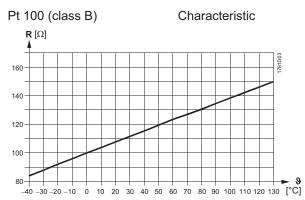
The sensor acquires the medium temperature via its sensing element whose resistance value changes as a function of the temperature.

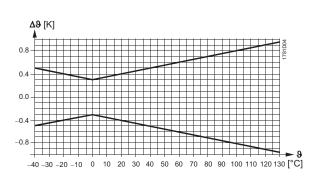
The signal is delivered for further handling by a suitable controller.

Sensing elements



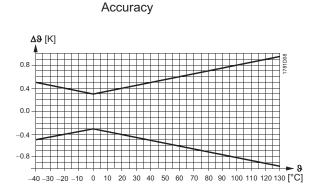




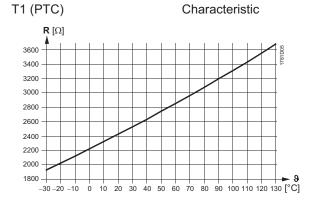


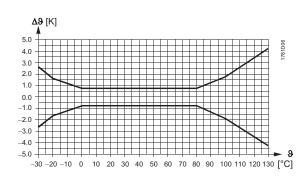
Accuracy



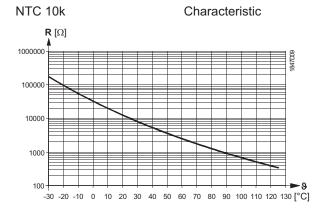


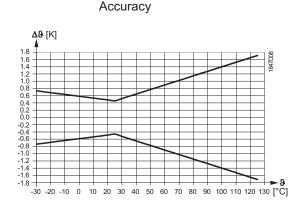
دقيق صنعت پيشرو





Accuracy





Legend

- R Resistance value in Ohm
- 9 Temperature in degrees Celsius
- Δ9 Temperature differential in Kelvin

Mechanical design

The immersion temperature sensors consist of the following components:

- Two-sectional plastic housing comprised of base with connection terminals and removable cover (snap-on design)
- · Immersion rod complete with sensing element

The connection terminals can be accessed after removing the cover. With the QAE2110.010 and QAE2110.015, cable entry is made via a cable entry gland M16. With the other types of sensors, cable entry is via a grommet which, if required, can be replaced by a cable entry gland M16 (IP 54).

Accessories (not included in standard delivery)

Name	Material	Nominal pressure	Type of sealing	Immersion length	Type reference
Compression fitting	V4A (1.4571)	PN 16	Threaded with sealing means		AQE2102
Protection pocket	Brass (CuZn37)	PN 10	Threaded with sealing means	100 mm	ALT-SB100
Protection pocket	Brass (CuZn37)	PN 10	Threaded with sealing means	150 mm	ALT-SB150
Protection pocket	V4A (1.4571)	PN 16	Threaded with sealing means	100 mm	ALT-SS100
Protection pocket	V4A (1.4571)	PN 16	Threaded with sealing means	150 mm	ALT-SS150
Protection pocket	V4A (1.4571)	PN 40	With flange for flat seal	100 mm	ALT-SSF100
Protection pocket	V4A (1.4571)	PN 40	With flange for flat seal	150 mm	ALT-SSF150

For other protection pocket accessories, refer to Data Sheet N1194.



Protection pockets made of Brass may not be used with nominal pressures over PN 10 or at temperatures over 130° C. For higher nominal pressures or temperatures up to max. 135 °C the protection pocker is to omit (max. PN 16) or a protection pocket made of stainless steel (V4A) is required (see table accessories).

The max. media temperature for the QAE2130.xx is 125 °C!

Mounting and installation notes

Depending on use, the sensor should be located as follows:

- For flow temperature control: In the heating flow:
 - Directly after the pump if the pump is located in the flow
 - 1.5 to 2 m after the mixing valve if the pump is located in the return
- For return temperature limitation:
 In the return at a location where the temperature can be correctly acquired

The sensor should be installed in an elbow such that the immersion rod or the protection pocket faces the direction of flow. The water must be well mixed where the temperature is acquired. This is downstream from the pump or, if the pump is mounted in the return, at least 1.5 m after the mixing point.

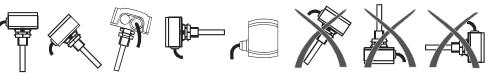
The sensor should be mounted such that the cable does not enter from the top. With all types of sensors, the immersion length must be a minimum of 60 mm! The sensor must not be covered by lagging.

To fit the sensor, a threaded fitting or T-piece G ½ must be welded into the pipe.

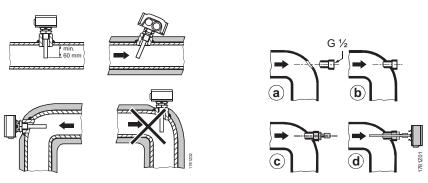
Mounting positions

permitted:





Mounting



Note!

- For sensors with non-sealing threaded nipples G ½, sealing means must be used with the threaded connection (e.g. hemp, Teflon tape or similar)
- Tighten compression fitting AQE2102 on the sensor's immersion rod
 - When tightening for the first time:
 Turn the nut about 1 ½ turns until strong resistance is felt. Then, slightly loosen the nut again and retighten ¼ turn
 - For premounted compression fittings or repeated fitting:
 Screw the nut on until finger-tight. Then, tighten with a spanner ¼ turn for the final fit

دقيق صنعت پيشرو

Technical data

Measuring range	-30+125 °C for NTC-Type
Consinu alamant	-30+130 °C other types
	refer to "Type summary"
	approx 20 a
	approx. 30 s
	approx. 8 s
	refer to "Function"
	refer to "Type summary"
	refer to "Type summary"
	refer to "Type summary"
	III to EN 60 730
Screw terminals for	1 x 2.5 mm ² or x 1.5 mm ²
Cable entry via	
	for 5.57.2 mm dia. cable
-	M 16 x 1.5
-	refer to Data Sheet of controller
Operation	to IEC 721-3-3
Climatic condition	class 3K5
	−40+70 °C
Humidity (housing)	595 % r.h.
Transport	to EC 721-3-2
Climatic condition	class 2K3
Temperature	−25+70 °C
Humidity	<95 % r.h.
Mechanical environmental conditions	class 2M2
Base	polycarbonate, RAL 7001 (silver-grey)
Cover	polycarbonate, RAL 7035 (light-grey)
Immersion rod	stainless steel to DIN 17 440, steel 1.4571
Protection pocket	brass (CuZn37)
Compression fitting	stainless steel 1.4404, 1.4435, 1.4571
Cable entry gland M 16 x 1.5	PA, RAL 7035 (light-grey)
-	corrugated cardboard
	approx. 0,21 kg
	approx. 0,21 kg
	approx. 0,23 kg
	approx. 0,15 kg
	approx. 0,13 kg
	approx. 0,15 kg
	approx. 0,13 kg
	approx. 0,21 kg
	approx. 0,13 kg
	approx. 0,13 kg
	approx. 0,14 kg
	approx. 0,19 kg approx. 0,13 kg
	approx. 0,15 kg approx. 0,15 kg
	· ·
QAE2140.010	approx. 0,21 kg
	Sensing element Time constant With protection pocket Without protection pocket Measuring accuracy Immersion length Nominal pressure Degree of protection of housing Safety class Screw terminals for Cable entry via Grommet Cable entry gland Perm. cable lengths Operation Climatic condition Temperature (housing) Humidity (housing) Transport Climatic condition Temperature Humidity Mechanical environmental conditions Base Cover Immersion rod

دقيق صنعت پيشرو

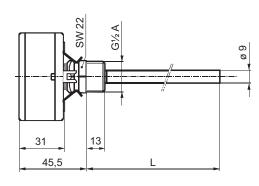


The internal diagram is identical for all types of immersion temperature sensors covered by this Data Sheet.

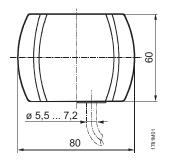
The connecting wires are interchangeable.

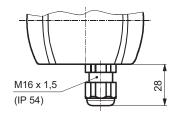
Dimensions (in mm)

QAE2110.010 QAE2110.015 QAE2120.010 QAE2120.015 QAE2140.010

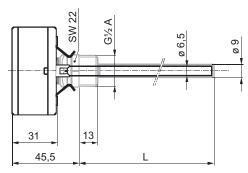


Тур	L
QAE2110.010	100 mm
QAE2110.015	150 mm
QAE2120.010	100 mm
QAE2120.015	150 mm
QAE2140.010	100 mm

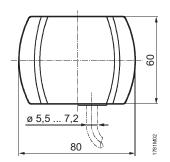




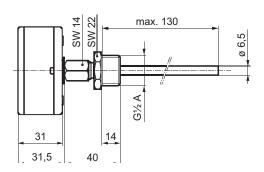
QAE2111.010 QAE2111.015 QAE2112.010 QAE2112.015 QAE2121.010 QAE2121.015 QAE2130.010 QAE2130.015

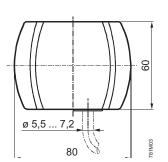


Тур	L
QAE2111.010	100 mm
QAE2111.015	150 mm
QAE2112.010	100 mm
QAE2112.015	150 mm
QAE2121.010	100 mm
QAE2121.015	150 mm
QAE2130.010	100 mm
QAF2130 015	150 mm



QAE2122.013 AQE2102





دقيق صنعت پيشرو